
<u>APS™ Simplex Control Panel</u>

Single Phase Simplex, Type 4X (Indoor/Outdoor) Model: APS120 (120VAC) and APS220 (120/230VAC)

OPAQUE DOOR, ALARM BEACON, and LOCKABLE LATCHES

ALDERO Industries Leading Edge Control Products

MARKETING DATA FLIER



STANDARD FEATURES

- Type 4X Enclosure, Indoor or Outdoor Use, Pad-Lockable
 Standard_Enclosure, Size 10" x 8" x 4" (inches)

 - Opaque Door, Red Alarm Beacon
 - Alarm Buzzer and Alarm Test/Silence Switch

Main Panel Components

- Type 4X Enclosure
- Pump Circuit Breaker and IEC Contactor Pump Starter Circuit Breaker Protection for Alarm and Control Circuits
- HOA Switch
- Pump Run Indicator

- Electrical Ratings
 APS120 120 VAC Only, 20 Amps Maximum
 APS220 120, 208 or 230 VAC, 20 Amps Maximum

-36" Pedestal (optional)

Panel Enclosure Mounted on Pedestal

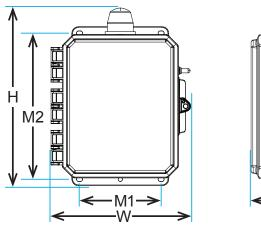
ORDERING INFORMATION

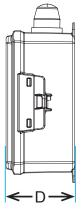
For a complete list of standard products with pricing, refer to the current price sheet or scan the QR code for more information on this product.

回協回
0i.355

APS™ - SINGLE PHASE SIMPLEX									
Base Model Control Panel Description									
APS120	APS™, Single Phase Simplex, 12	0V.	AC, 20 A						
APS220	APS™, Single Phase Simplex, 12	0/2	30VAC, 20 A						
Panel Code	Alarm Float Options		Control Switch Options	Panel Code	Description				
Х	No Alarm Float			Х	No Control Switch				
-1	(1) 15' Float, Stainless Steel Pipe Clamp			-1	(1) 15' Wide Angle Control Switch, Stainless Steel Pipe Clamp				
-2	(1) 20' Float, Stainless Steel Pipe Clamp		1 Wide Angle	-2	(1) 20' Wide Angle Control Switch, Stainless Steel Pipe Clamp				
-3	(1) 15' Float, Cast Iron Cable Weight	Control Switch Setup		-3	(1) 15' Wide Angle Control Switch, Cast Iron Cable Weight				
-4	(1) 20' Float, Cast Iron Cable Weight			-4	(1) 20' Wide Angle Control Switch, Cast Iron Cable Weight				
		2 Narrow Angle	-5	(2) 15' Narrow Angle Control Switch, Stainless Steel Pipe Clamp					
			-6	(2) 20' Narrow Angle Control Switch, Stainless Steel Pipe Clamp					
			Control Switch Setup	-7	(2) 15' Narrow Angle Control Switch, Cast Iron Cable Weight				
				-8	(2) 20' Narrow Angle Control Switch, Cast Iron Cable Weight				
Example: APS120-1-5 = Single Phase Simplex, 120VAC Hardwire, (1) 15' Alarm Float, Stainless Steel Pipe Clamp, (2) 15' Narrow Angle Control Switches, Stainless Steel Pipe Clamps									

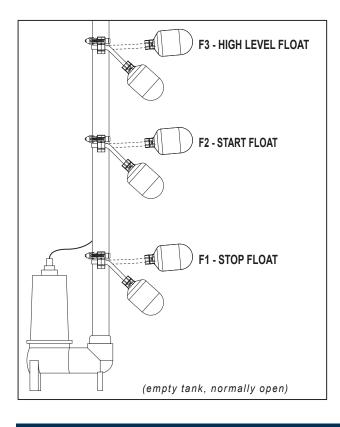
APS[™] Simplex Control Panel | **PRODUCT DIMENSIONS and APPLICATION EXAMPLES** Visit alderonind.com to expand your system with other Alderon[™] products for standard or custom applications



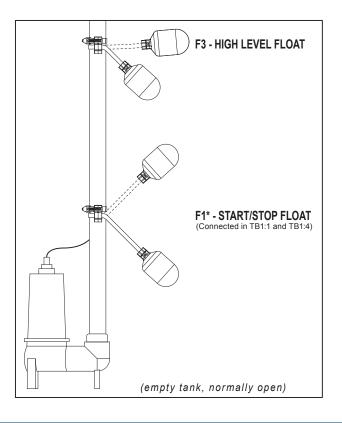


				MOUNTING Width (M1)	MOUNTING Height (M2)					
Base Model 10 x 8 x 4	10.27	11.69	5.01	6.13	10.75					
Enclosure measurements (inches)										

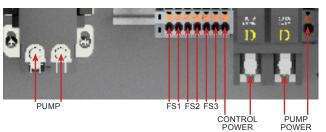
3-FLOAT EXAMPLE



2-FLOAT EXAMPLE



APS 120 Terminals:



APS 220 Terminals:

