FLEX[™] Power Pak Control Panel


Single Phase Simplex, Type 4X (Indoor/Outdoor) Model: FLXPC1S230 | 120/240VAC; 1-7A or 7-15A

CLEAR DOOR and LOCKABLE LATCH

Leading Edge Control Products

ALDERO Industries

MARKETING DATA FLIER



Panel Options (customize application)

- Control Circuit Breaker
- Current Sensor (displays and monitors Amps)
- Vizzy.Site™ Remote Monitoring

Scan the QR code in the ordering information section below or check our website configurator for Vizzylink™ hardware options.

STANDARD FEATURES

- Type 4X Enclosure, Indoor or Outdoor, Pad-lockable
 - Enclosure Size 10" x 8" x 4" (inches)
 Clear Door, View OLED Screen with Alarm and Status Indicator LEDs
 - Alarm Buzzer and Alarm Test/Silence Switch
- Pump Circuit Breaker and Double-Pole Pump Relay Starter
- Vibrant Multi-Color LEDs (select indicators listed) Green (normal), Red (alarms), Blue (pump run), and Réd/Yellow (error)
- Automatic Resettable Alarm and Control Fuses
- Built-in Printed Circuit Board Surge Protection (conformal coated)
- Easily Change Configurations

Demand Dosing, Timed Dosing, Transducer Settings, Enable Pump Exerciser, and Seal Fail Alarm or Pump Shutdown

Sensor Options (signaling device) Field Wire up to (5) Digital Inputs

- Low Level Alarm and Auxiliary Switch Options
- · Configure 5th Input for a Control Float Switch, Auxiliary Switch, or 4-20mA Submersible Transducer

Statistic Tracking

- Pump Elapsed Time, Min/Max/Avg Pump Run Times, Pump Cycle Counter, Total Gallons Pumped, High Level Stats, and More
- Included Auxiliary "Dry" Contacts
 - General Alarm Configurable Reverse Operated for General Alarm plus Power Loss
- Hand-Off-Auto (HOA) Pump Selector Switch
 Off Reminder, Yellow Flashing LEDs and Displays "Pump Disabled"
 Configurable Pump Disable
- Scroll Wheel and Digital Display (password protected settings)
 Navigate Menu, Access Statistics Tracking, Configure Settings, and Displays System Information on OLED Screen

Exterior Test/Silence Switch

- Quick View of Pump and Alarm Stats
 Check Alarm LEDs and Buzzer or Silence Buzzer during Alarm

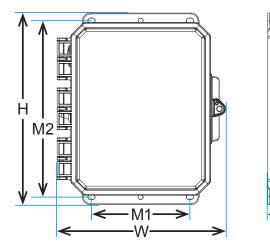
ORDERING INFORMATION

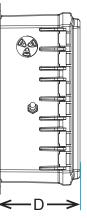
Scan the QR code for more information on this product and website includes pricing.

Base Model	Control Panel Description							
FLXPC1S230	FLEX™ Power Pak, Clear Door, Single Phase Simplex, 120/240VAC							
Panel Code	Pump Full Load Amps (FLA)		Control Switch Options	Panel Code	Description (narrow angle models only)			
R7	1.0 - 7.0 Amps		Number of Control Switches	+3	(3) Control Switches			
R15	7.0 - 15.0 Amps			+4	(4) Control Switches			
			Float Style	AG	Altra [™] Gold Series			
			Activation Type (Pump Down)	Н	High Level, Normally Open			
				PS	Pipe Clamp, Stainless Steel			
			Mounting Method (float attachment)	WC	Cable Weight, Cast Iron			
			(nour attacimient)	WP	Cable Weight, Plastic			
				20	20' Cable Length			
				30	30' Cable Length			
			Cable Length (feet; standard)	50	50' Cable Length			
				75	75' Cable Length			
				100	100' Cable Length			

FLEX™ Control Panel | **PRODUCT DIMENSIONS and REMOTE MONITORING**

Optionally connected to the Alderon[™] cloud based Vizzy.Site[™] for alarm and pump tracking statistics





ENCLOSURE SIZE	OVERALL Width (W)	OVERALL Height (H)	OVERALL Depth (D)	MOUNTING Width (M1)	MOUNTING Height (M2)		
10 x 8 x 4	10.27	11.69	5.01	6.13	10.75		
Enclosure measurements (inches)							

OPTIONAL - REMOTE MONITORING

Vizzy.Site[™] | 3 WAYS to CONNECT

1

WIFI Panel is connected where the WiFi signal is available <u>AT</u> the panel location ~ Panel Code: V1

ZIGBEE WIRELESS to WIRELESS WIFI

Panel is connected up to 1,000 feet (*line of sight*) <u>AWAY FROM</u> where a WiFi signal is available from the panel location ~ Panel Code: V2



VERIZON CELLULAR

Panel is connected as long as a Verizon cellular signal is available at the panel location ~ Panel Code: V3 (USA) and V4 (Canada)



MONITOR YOUR SYSTEM ANYWHERE with a SMARTPHONE, TABLET, or COMPUTER

When the product is connected to the Alderon™ Vizzy.Site™ cloud for remote monitoring; view product information for the device, configuration, event history, stats, alert rules, and information. Each tab includes additional information and selections to change system settings or view alarm and pump statistics.

Statistic examples include: System Pumping, Pump Run Stats, Pump Auxiliary Cutoff, Pump Overcurrent, Pump Undercurrent, Pump Seal Sensor Alarm, High Water Alarm, and Low Water Alarm.

Example:	Pump 1 Overcurrent	PRESS the 'Clear Resettable' button to "reset" statistic to zero. NOTE: Lifetime statistic values are <u>NOT</u> resettable				
 Alarm Count 		Clear Resettable 1	 Aver 	rage Peak Current Observed On Overcurrent Alarm	Clear Resettable 1	
Resettable Value: Lifetime Value: Last Updated:		0 0 02/03 09:49:56 AM	Resetta Lifetimo Last Up		0 Amps 0 Amps 02/03 09:49:58 AM	
Last opdated:		02/03 09:49:56 AM	Last Op	uateu.	02/03 03:49:56 AM	

SUBSCRIPTIONS:

Options V1 and V2 | WiFi or Zigbee to WiFi

•VIZZY™ FREE - \$0.00 | high or low level alarm monitoring only

•VIZZY™ PRO - \$99.00/YEAR | full system monitoring of alarms and events, pump statistics, and more

Options V3 (USA) and V4 (Canada) | Cellular to WiFi

•VIZZY™ PRO - \$299.00/YEAR | full system monitoring of alarms and events, pump statistics, and more